

Utilization of *Alkin-WP*-Based Digital Library Evaluation Software as Evaluation Tool of Digital Library Effectiveness

Dewa Gede Hendra Divayana ^{1*}, I Putu Wisna Ariawan ², I Made Ardana ²,
P. Wayan Arta Suyasa ¹

¹ Department of IT Education, Universitas Pendidikan Ganesha, Jl. Udayana No. 11 Singaraja, Bali, 81116, Indonesia

² Department of Mathematics Education, Universitas Pendidikan Ganesha, Jl. Udayana No. 11 Singaraja, Bali, 81116, Indonesia

Abstract

One source of learning in universities is a digital library. In the era of industry 4.0, most universities have implemented digital libraries in supporting the learning process. However, the reality shows that digital library management is still ineffective. Therefore, the implementation of digital libraries needs to be evaluated for determining the digital library effectiveness used as learning resources in supporting the learning process in universities. Many evaluation tools are used to evaluate the effectiveness of digital libraries but have not provided accurate recommendation results to support decision-making. This research presents an innovation in the form of an evaluation tool that can be used to evaluate the digital library effectiveness in universities. That evaluation tool is called the *Alkin-WP*-based digital library evaluation software. This software is a desktop platform that contains aspects of measuring the digital library effectiveness by referring to the components of the *Alkin* evaluation model and the *WP* (Weighted Product) method. This research aimed to show the effectiveness level of the utilization of *Alkin-WP*-based digital library evaluation software. This research method was *R & D* (Research & Development) which refers to the ten development stages of the *Borg* and *Gall* model. In this research, development was focused only on a few stages, included: usage trials, final product revision, dissemination, and implementation. The subjects involved in assessing the implementation/utilization of the *Alkin-WP*-based digital library evaluation software were 35 people, in the usage trials were six people, in product revision were three people, and at the stage of dissemination were 15 people. The tools used to collect data were questionnaires and interview guidelines. The data analysis technique used was descriptive quantitative. The effectiveness level of utilizing the *Alkin-WP*-based digital library evaluation software was 88.34%. It showed that the evaluation software had effective. The impact of this research results on the scientific field of educational evaluation is being able to show the existence of a new evaluation tool based on educational evaluation and artificial intelligence. That evaluation tool can easier for library heads to make policies for revamping digital library services based on accurate recommendations.

Keywords:

Alkin;
WP (Weighted Product);
Digital Library;
Evaluation Software;
Effectiveness.

Article History:

Received:	24	June	2021
Revised:	05	September	2021
Accepted:	17	September	2021
Published:	01	October	2021

1- Introduction

The presence of industry 4.0 affects the model and form of learning resources in universities towards digitalization. The library is one of the learning resources also changing towards digitization [1]. Libraries have changed the form and service model from conventional to digital. This statement is following the opinion of Johnston [2] which stated that library services have changed from a conventional library system to an electronic form that is easily accessible anytime and anywhere by its users. The change in the form of conventional library services to the digital library is caused by the high cost of procurement and maintenance for the conventional library. Besides, library visitors also

*CONTACT: hendra.divayana@undiksha.ac.id

DOI: <http://dx.doi.org/10.28991/esj-2021-01308>

© 2021 by the authors. Licensee ESJ, Italy. This is an open access article under the terms and conditions of the Creative Commons Attribution (CC-BY) license (<https://creativecommons.org/licenses/by/4.0/>).

need fast services from a librarian through digital-based service facilities. This statement is following the opinion of Deja et al. [3] which stated that the management and maintenance of traditional library collections are expensive. The high cost of managing traditional libraries is caused by the need for access to complex knowledge sources.

Digital library services make it easy for library service users to register, search, and order library collection documents online in a short time without must go to the library building. This statement is following the opinion of Muthanna and Sang [4] which stated that digital libraries can be easily accessed anytime and anywhere by users without going to the library building physically. Besides, digital library services also make it easier for the librarian to enter new collections in digital format, make it easier to control transactions online for borrowing and returning collections owned by the library. In addition to the ease of access and obtaining digital reading resources, the presence of a digital library also has other impacts. Those impacts, included: the appearance of knowledge resource networks, the appearance of creation of digital format knowledge sources, and the culture of utilizing electronic reading resources. This statement is following the opinion of Sherriff et al. [5] which stated that many things can be realized after the existence of digital libraries in universities, included: publishing digital collections, digital literacy network communities, habits of using digital literature to support the learning process.

Generally, it is shown that the presence of digital libraries has been able to provide adequate literacy services. However, the facts show that digital library services are not run optimally. Evidence that shows the low perception of the presence of a digital library in a university can be seen from the poor management procedures. Some universities still think that the digital library implementation is only to complete the fulfillment of the accreditation component [6]. In addition, the digital library's existence is only used as a promotional tool for university facilities to attract prospective new students. Seeing that reality, it is necessary to take real action to improve digital library services in universities. This improvement can be done by providing appropriate recommendations to policy-makers (head of the library) so that it is easier for policy-makers to make accurate decisions to obtain a high level of effectiveness in digital library services.

The effectiveness level of digital library services is very important to be considered by the head of the library as a measure of success and responsibility in managing the library. This statement is following the opinion of Rosa [7] which revealed that the effectiveness of library services is the fundamental responsibility of the library management team, starting from the highest level of leadership to the librarian. Good and appropriate recommendations for policy-makers can be obtained through evaluation activities using evaluation tools that are in accordance with the object being evaluated. One evaluation tool that is suitable to be used to evaluate the effectiveness of digital library services in universities is the *Alkin-WP*-based evaluation software. This tool is an innovation from the combination results between the educational evaluation model ("*Alkin* model") and the decision support system method ("*WP/Weighted Product*"). This tool can use to evaluate all components that determine the effectiveness of digital library services by showing the results of the effectiveness percentage. It's from the highest to the lowest percentage scores for each component through an accurate and fast calculation process.

Based on the findings of the evaluation tool innovation, this research question is how the effectiveness level of *Alkin-WP*-based evaluation software that applied in libraries? The main objective of this research was to determine the effectiveness level of the utilization of evaluation software based on modifications of the *WP* method and the *Alkin* evaluation model. Referring to the problems and main objective of research that had been explained, thus the researchers were interested in a deeper observation for determining the effectiveness level of the evaluation software that applied in the learning resource services in universities (i.e., digital library). The *WP* method is used to conducting the effectiveness scores calculation, while the aspect of the *Alkin* model is a basis for determining the measurement indicators of the effectiveness level from digital library services.

The background of this research was the previous research conducted by Divayana et al. [8] explained in detail the use of the *CSE-UCLA* model and the *Weighted Product* method as a basis for making evaluation applications for digital library services. The *CSE-UCLA* model in principle the same as the *Alkin* model which was used in this study because the *CSE-UCLA* (Center for the Study of Evaluation-University of California in Los Angeles) model is an evaluation model in the field of education that was initiated by *Alkin*. Niqresh's research [9] showed the functions, elements, and development stage of a digital library. The constraint of Niqresh's research was it had not shown the components used to evaluate the digital libraries. Xie et al.'s research [10] explained some evaluation criteria and ranking of criteria related to digital library services. The constraint of Xie et al.'s research was it had not shown the method for determining the effectiveness results of each evaluation component. Asemi et al.'s research [11] showed the use of artificial intelligence in determining the effectiveness of digital library services. The constraint of Asemi et al.'s research was it had not shown the existence of the effectiveness score of digital library services starting from the lowest score to the highest score. Stiller and Petras's research [12] showed evaluation criteria to determine the quality or effectiveness of digital library services. The constraint of Stiller and Petras's research was it had not shown calculation process quantitatively in the quality or effectiveness determination of digital library services. Muglia et al.'s research [13] showed a new assessment or evaluation framework for measuring digital libraries' quality. The constraint of Muglia et al.'s research was it had not shown the calculation process to determine the digital library

effectiveness. Barifah et al.'s research [14] showed an evaluation activity on user experience in using digital libraries. The constraint of Barifah et al.'s research was it had not shown the calculation process to determine the effectiveness level of digital library services. Yu et al.'s research [15] showed the application of *AI (Artificial Intelligence)* concepts to digital libraries, so it becomes smarter and more optimal in serving visitor requests. The constraint of Yu et al.'s research was it had not shown the physical form of software that applies the *AI* concepts in the evaluation process of digital library effectiveness.

2- Material and Methods

This research used the *R&D* method by development design of *Borg and Gall*. It consists of ten development stages [16-18]. The development stage of *Borg and Gall* design completely can be seen in Figure 1.

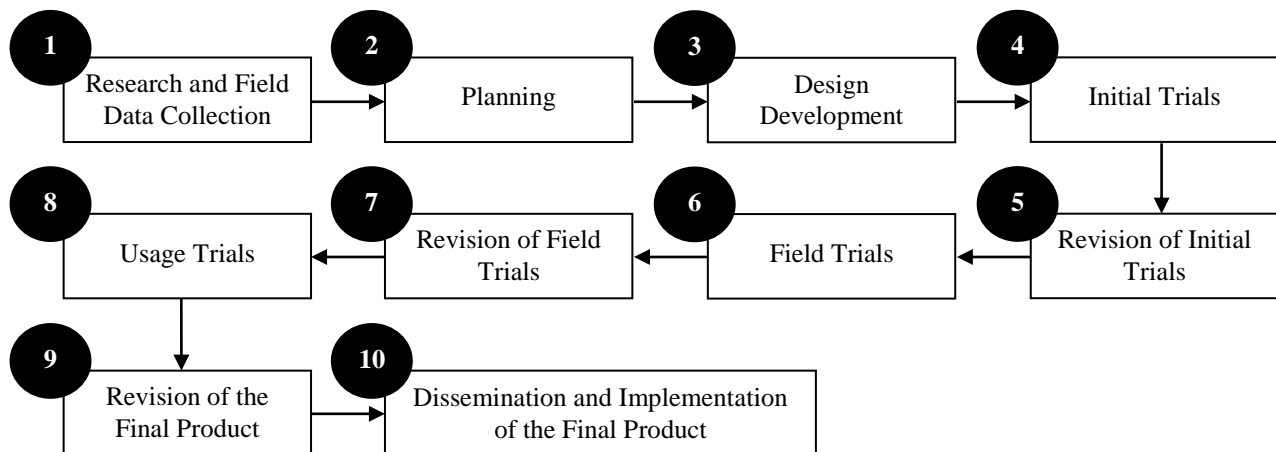


Figure 1. Development Stage of Borg and Gall Design.

This research focus was on the usage trials stage, final product revision stage, and stage of dissemination and implementation of the final product. The reason for research implementation only focused on those three stages because of this research purpose on showing the effectiveness level of utilizing the *Alkin-WP*-based digital library evaluation software. The research location was carried out at several computer colleges on six regencies of Bali Province, included: *Badung, Klungkung, Karangasem, Buleleng, Gianyar, and Denpasar*. The reason for choosing a research location at a computer college was based on the assumption that most of the computer colleges already have a digital library with full-service features.

The research subjects involved in the usage trials stage were six people consist of two evaluators, two education experts, and two users. The research subjects involved in the final product revision stage were three people consist of one lead researcher and two members of the researcher. The research subjects involved in the dissemination stage were 15 people consist of six evaluators and nine users. Subjects involved in the implementation stage were 35 people consist of two education experts, 16 evaluators, and 17 users. The reasons for selecting the number of research subjects mentioned in the stage of usage trials, stage of final product revision, stage of dissemination and implementation were based on the purposive sampling method. The purposive sampling method was used to select research samples that refer to those who understand and involve directly in the use of the program being evaluated. The instrument forms used to retrieved data at the stage of usage trials were in the form of questionnaires and interview guidelines. The instrument forms used as the basis for revising the final product revision stage were the interview guidelines. The instrument forms used in data collection at the stage of dissemination and implementation were questionnaires.

The formula for the content validity test of the instruments used in usage trials and assessing the implementation of the *Alkin-WP*-based digital library evaluation software is the *Gregory* formula. The complete *Gregory* formula can be seen in Equation 1 [19-21].

$$\text{Content Validity} = \frac{D}{A + B + C + D} \quad (1)$$

Notes: A = cell indicating disagreement between the two raters; B and C = cells indicating the difference in views between the raters; D = cell indicating valid agreement between the two raters.

The score categorization of the instruments' content validity results refers to the *Guilford* classification of validity. That *Guilford* classification can be seen in Table 1 [22-24].

Table 1. Guilford classification of validity.

Classification	Range
Invalid	$r_{xy} \leq 0.00$
Poor Validity	$0.00 < r_{xy} \leq 0.20$
Less Validity	$0.20 < r_{xy} \leq 0.40$
Moderate Validity	$0.40 < r_{xy} \leq 0.60$
High Validity	$0.60 < r_{xy} \leq 0.80$
Excellent Validity	$0.80 < r_{xy} \leq 1.00$

The data that had been collected were analyzed using descriptive statistics. The results data of filling out questionnaires that had been collected were analyzed using the calculation of the descriptive percentages in the form of scores. The formula for calculating descriptive percentages can be seen in Equation 2 [25-27].

$$\text{Percentage} = \frac{f}{N} \times 100\% \quad (2)$$

Notes: f = number of scores; N = maximum number of scores.

The percentage of results needs converting to easier form in the interpretation and take of decisions about the evaluation software effectiveness. That conversion refers to the scale of effectiveness level that can be seen in Table 2 [28-30].

Table 2. Conversion of effectiveness level on five's scale.

Category	Effectiveness Level (%)	Follow-up
Poor	0 to 54	Revision
Less	55 to 64	Revision
Enough	65 to 79	Revision
Good	80 to 89	No Revision
Excellent	90 to 100	No Revision

The data of interview results that had been collected were used to strengthen arguments toward quantitative results from the calculation of descriptive percentages. The data of interview results were also analyzed to become the basic in improvements at the final product revision stage.

The *Alkin* or *CSE-UCLA* model consists of five evaluation components, included: *system assessment*, *program planning*, *program implementation*, *program improvement*, and *program certification* [31-33]. *Weighted Product (WP)* method is one of the methods of artificial intelligence in the field of computer science that is used explicitly in making a decision. The formula of the *WP* method is divided into two formulas, included: 1) formula to determine normalization, and 2) Vector-V formula for determining to rank. The formula for determining normalization can be seen in Equation 3 [34-36].

$$S_i = \prod_{j=1}^n x_{ij}^{w_j} \quad (3)$$

Where, $i = 1, 2, \dots, m$, and $\sum w_j$ must have value = 1. w_j can be positive or negative. Positive values indicate the profit attribute, and negative values indicate the cost attribute.

Notes: S: the value of the alternative preference; x: the value of criteria; w: the weight of criteria; i: alternative; j: criteria; n: number of criteria.

The ranking process in the *Weighted Product* method uses the Vector-V formula. The vector-V formula for determining to rank can be seen in Equation 4 [37-39].

$$V_i = \frac{\prod_{j=1}^n x_{ij}^{w_j}}{\prod_{j=1}^n (x_j)^{w_j}}; i = 1, 2, \dots, m \quad (4)$$

Notes: V: the value of relative preference for ranking; x: the value of criteria; w: the weight of criteria; i: alternative; j: criteria; n: number of criteria; m: number of alternatives.

3- Results and Discussion

This research produces an overview of the usage trials stage, stage of final product revision, stage of dissemination and implementation of the *Alkin-WP*-based digital library evaluation software. At the usage trials stage was carried out test toward that evaluation software involved two education experts, two evaluators, two users (one head of the library, and one librarian). The instruments of software usage trials in the form of questionnaires consist of 10 question items. The results of the software usage trials can be seen in Table 3, while the software display that had tested can be seen in Figures 2 to 5.

Table 3. Usage trial results toward the *Alkin-WP*-based digital library evaluation software.

Respondents	Item-										Effectiveness Percentage (%)	
	1	2	3	4	5	6	7	8	9	10		Σ
Respondent-1	4	4	4	4	4	4	4	5	4	4	41	82.00
Respondent-2	4	5	4	4	4	5	5	5	5	5	46	92.00
Respondent-3	5	4	5	4	5	4	4	4	4	5	44	88.00
Respondent-4	5	5	4	5	4	4	4	5	5	4	45	90.00
Respondent-5	5	5	4	4	5	5	5	4	4	5	46	92.00
Respondent-6	4	4	4	4	4	4	5	5	5	5	44	88.00
Average											88.67	

Ten items used in the usage trials were obtained from the results of content validity of 15 items questions. Those 15 items questions included: item-1 (the software is easily installed), item-2 (software display is attractive), item-3 (the layout of each form is consistent), item-4 (there is a feature that makes it easy for users to make an assessment on the evaluation aspects of the *system assessment* component refers to the *Alkin* model), item-5 (there is a feature that makes it easy for users to edit the evaluation aspects of the *system assessment* component refers to the *Alkin* model), item-6 (there is a feature that makes it easy for users to make an assessment on the evaluation aspects of the *program planning* component refers to the *Alkin* model), item-7 (there is a feature that makes it easy for users to edit the evaluation aspects of the *program planning* component refers to the *Alkin* model), item-8 (there is a feature that makes it easy for users to make an assessment on the evaluation aspects of the *program implementation* component refers to the *Alkin* model), item-9 (there is a feature that makes it easy for users to edit the evaluation aspects of the *program implementation* component refers to the *Alkin* model), item-10 (there is a feature that makes it easy for users to make an assessment on the evaluation aspects of the *program improvement* component refers to the *Alkin* model), item-11 (there is a feature that makes it easy for users to edit the evaluation aspects of the *program improvement* component refers to the *Alkin* model), item-12 (there is a feature that makes it easy for users to make an assessment on the evaluation aspects of the *program certification* component refers to the *Alkin* model), item-13 (there is a feature that makes it easy for users to edit the evaluation aspects of the *program certification* component refers to the *Alkin* model), item-14 (some features in the software make it easy to save data, edit, update and delete), item-15 (the software can accurately carry out the evaluation process and show the right recommendations). The results of that questionnaire's content validity can be shown as follows.

Table 4. Compilation of judges test results toward the usage trial questionnaires.

Expert-1		Expert-2	
Irrelevant (Score 1 - 2)	Very Relevant (Score 3 - 4)	Irrelevant (Score 1 - 2)	Very Relevant (Score 3 - 4)
5, 7, 9, 11, 13	1, 2, 3, 4, 6, 8, 10, 12, 14, 15	5, 7, 9, 11, 13	1, 2, 3, 4, 6, 8, 10, 12, 14, 15

Judges test results from two experts on usage trial questionnaires of the *Alkin-WP*-based digital library evaluation software, then included in the cross-tabulation (2×2). Details of that cross-tabulation can be seen in Table 5.

Table 5. Cross-tabulation of judges test results from two experts toward the usage trial questionnaires of the *Alkin-WP*-based digital library evaluation software.

		Expert-1	
		Irrelevant(Score 1 - 2)	Very Relevant(Score 3 - 4)
Expert- 2	Irrelevant(Score 1 - 2)	A 5, 7, 9, 11, 13 (5)	B - (0)
		C -	D 1, 2, 3, 4, 6, 8, 10, 12, 14, 15
	Very Relevant(Score 3 - 4)	(0)	(10)

Based on the results in Table 5, the next step was the calculation process of questionnaires' content validity. Content validity calculation of the usage trial questionnaires refers to Equation 1. The complete calculation can be explained as follows:

$$\text{Content Validity} = \frac{10}{5 + 0 + 0 + 10} = \frac{10}{15} = 0.667$$

If the results of the content validity above were matched with the instruments validity categorization that refers to *Guilford's* classification of validity, then the content validity result ($r_{xy} = 0.667$) was included in the high category of validity. If viewed from the result of content validity that had shown in Table 5, there were 10 items used in the usage trials of the evaluation software, included: item-1, item-2, item-3, item-4, item-6, item-8, item-10, item-12, item-14, dan item-15.




Figure 2. The main menu display of *Alkin-WP*-based digital library evaluation software.

Figure 2 shows the initial display of the *Alkin-WP*-based digital library evaluation software. The main menu display is used as a starting pointer to be able to access all forms in this evaluation software. Menus that are provided included: file, edit, process, profile, result, and help. The 'file' menu contains several sub-menus pointing to several forms, included: input data of the interest rating scores, input data of the aspects and evaluation components, input data of indicators and evaluation aspects. The 'edit' menu contains several sub-menus pointing to several forms that its data can be edited. The 'process' menu contains sub-menus pointing to several forms, included: the average value calculations of the evaluation aspects, and the normalization process. The 'profile' menu contains a sub-menu to the software maker's identity. The 'result' menu contains a sub-menu that pointing to the evaluation results form. The 'help' menu contains several sub-menus pointing to several forms, included: the form of database settings, and the form of user access settings.

ID	Aspects	Average
A1	Legal foundation of the digital libraries implementation	4.43
A2	Vision of the digital libraries implementation	4.46
A3	Mission of the digital libraries implementation	4.40
A4	Objectives of the digital libraries implementation	4.49
A5	Benefits of the digital libraries implementation	4.37
A6	Needs of digital library management staff support	4.34
A7	Support from the entire academic community colleges	4.51
A8	Organization structure of digital library management	4.40
A9	The readiness of lecturers' ability in using digital library services	4.46
A10	The readiness of students' ability in using digital library services	4.54

Figure 3. The display of average calculation of the evaluation aspects.

The average value of each evaluation aspect shown in Figure 3 above was obtained from the average calculation of each interest rating score given to each item of the evaluation instruments. The total numbers of respondents who assess each aspect of the evaluation instruments were 35 people. The assessment scores given by respondents to each aspect were in the scores range of 3, 4, and 5. The average value is needed later in the normalization process.

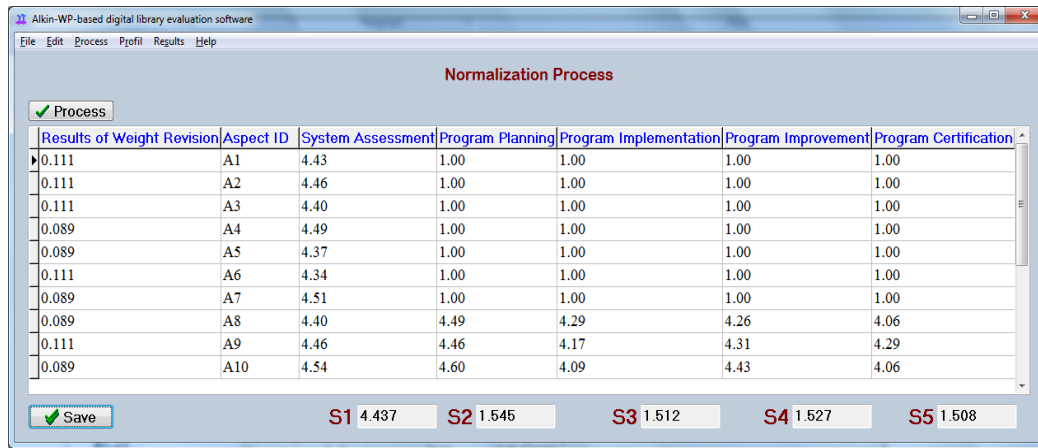


Figure 4. The display of the normalization process by using WP calculations.

The normalization results shown in Figure 4 above were obtained based on the multiplication results of each average in evaluation aspects that had powered with the decision-maker weight. The formula is used for the normalization calculation can be seen in Equation 3. The use of that formula can be shown as follows.

Table 6. Data of the average values of each aspect for the normalization process simulation.

Evaluation Components Code of Evaluation Aspects	System Assessment	Program Planning	Program Implementation	Program Improvement	Program Certification
A1	4.43	1.00	1.00	1.00	1.00
A2	4.46	1.00	1.00	1.00	1.00
A3	4.40	1.00	1.00	1.00	1.00
A4	4.49	1.00	1.00	1.00	1.00
A5	4.37	1.00	1.00	1.00	1.00
A6	4.34	1.00	1.00	1.00	1.00
A7	4.51	1.00	1.00	1.00	1.00
A8	4.40	4.49	4.29	4.26	4.06
A9	4.46	4.46	4.17	4.31	4.29
A10	4.54	4.60	4.09	4.43	4.06

Table 7. Weight value data was given by decision-makers for normalization process simulation.

Code of Aspects	Weight of Decision Makers	Results of Weights Revision
A1	5	0.111
A2	5	0.111
A3	5	0.111
A4	4	0.089
A5	4	0.089
A6	5	0.111
A7	4	0.089
A8	4	0.089
A9	5	0.111
A10	4	0.089
Total	45	1.000

Based on the data in Tables 6, Table 7, and Equation 3, then the normalization calculation process can be completed. That calculation process can be shown as follows.

$$S_1 = (4.43^{0.111}) \times (4.46^{0.111}) \times (4.40^{0.111}) \times (4.49^{0.089}) \times (4.37^{0.089}) \times (4.34^{0.111}) \times (4.51^{0.089}) \times (4.40^{0.089}) \times (4.46^{0.111}) \times (4.54^{0.089}) = 4.437$$

$$S_2 = (1.00^{0.111}) \times (1.00^{0.111}) \times (1.00^{0.111}) \times (1.00^{0.089}) \times (1.00^{0.089}) \times (1.00^{0.111}) \times (1.00^{0.089}) \times (4.49^{0.089}) \times (4.46^{0.111}) \times (4.60^{0.089}) = 1.545$$

$$S_3 = (1.00^{0.111}) \times (1.00^{0.111}) \times (1.00^{0.111}) \times (1.00^{0.089}) \times (1.00^{0.089}) \times (1.00^{0.111}) \times (1.00^{0.089}) \times (4.29^{0.089}) \times (4.17^{0.111}) \times (4.09^{0.089}) = 1.512$$

$$S_4 = (1.00^{0.111}) \times (1.00^{0.111}) \times (1.00^{0.111}) \times (1.00^{0.089}) \times (1.00^{0.089}) \times (1.00^{0.111}) \times (1.00^{0.089}) \times (4.26^{0.089}) \times (4.31^{0.111}) \times (4.43^{0.089}) = 1.527$$

$$S_5 = (1.00^{0.111}) \times (1.00^{0.111}) \times (1.00^{0.111}) \times (1.00^{0.089}) \times (1.00^{0.089}) \times (1.00^{0.111}) \times (1.00^{0.089}) \times (4.06^{0.089}) \times (4.29^{0.111}) \times (4.06^{0.089}) = 1.508$$

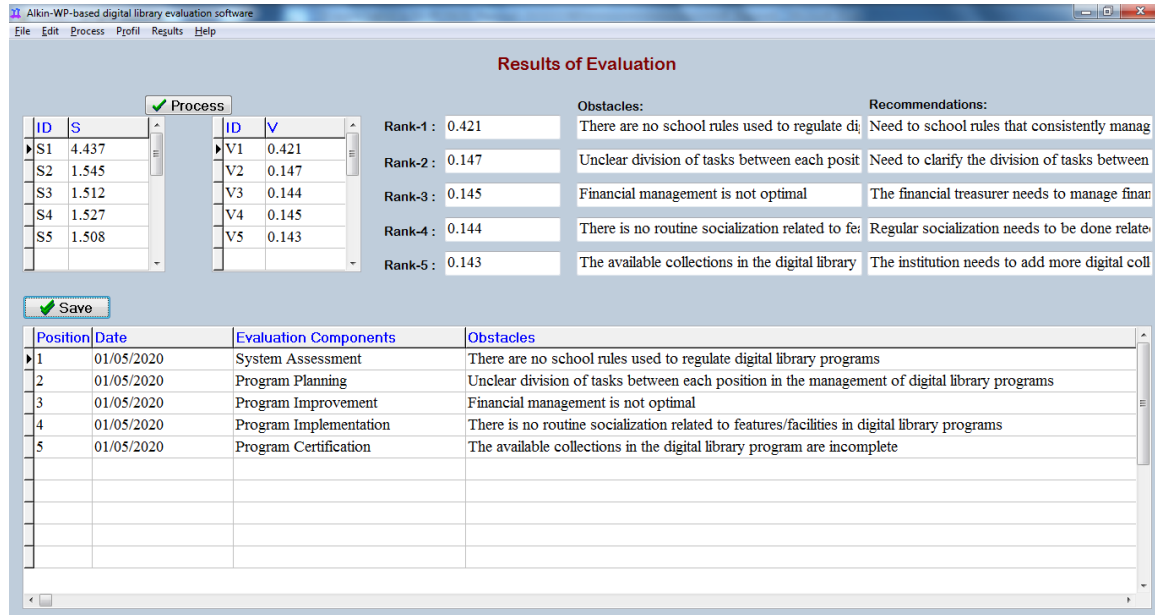


Figure 5. The display of evaluation results.

The results of the vector-V affected the determination of the evaluation results shown in Figure 5. The vector-V was obtained from the calculation using Equation 4. The simulation of the vector-V calculation process using data from the normalization calculations that had obtained previously can be shown as follows.

$$V_1 = \frac{S_1}{S_1 + S_2 + S_3 + S_4 + S_5} = \frac{4.437}{4.437 + 1.545 + 1.512 + 1.527 + 1.508} = 0.421$$

$$V_2 = \frac{S_2}{S_1 + S_2 + S_3 + S_4 + S_5} = \frac{1.545}{4.437 + 1.545 + 1.512 + 1.527 + 1.508} = 0.147$$

$$V_3 = \frac{S_3}{S_1 + S_2 + S_3 + S_4 + S_5} = \frac{1.512}{4.437 + 1.545 + 1.512 + 1.527 + 1.508} = 0.144$$

$$V_4 = \frac{S_4}{S_1 + S_2 + S_3 + S_4 + S_5} = \frac{1.527}{4.437 + 1.545 + 1.512 + 1.527 + 1.508} = 0.145$$

$$V_5 = \frac{S_5}{S_1 + S_2 + S_3 + S_4 + S_5} = \frac{1.508}{4.437 + 1.545 + 1.512 + 1.527 + 1.508} = 0.143$$

Based on the scores of the vector-V results were able to be determined the rank of evaluation components starting from the lowest value to the highest value. The priority component can be determined from the lowest vector-V value, so it makes it easier to provide accurate recommendations in a short time. The final product revision was conducted based on suggestions which were given by respondents, such as education experts, evaluators, and users (the head of library and librarian) when conducting the software usage trials through interviews. The several suggestions had given by respondents can be seen in Table 8.

Table 8. Suggestions based on results of software usage trials.

No	Respondents	Suggestions
1	Respondent-1	It needs to conduct the adding facilities to update the score data of interest rating.
2	Respondent-2	Please add facilities to be able to update evaluation aspects!
3	Respondent-3	Please add features to edit the score data of interest rating!
4	Respondent-4	It needs to provide facilities to be able to edit evaluation aspects.
5	Respondent-5	Please add facilities to be able to update the evaluation instrument items!
6	Respondent-6	It needs to add facilities to be able to update evaluation aspects.

Based on some of the suggestions shown in Table 8 above, then it was able to be conducted adding the feature of “update data” on the “interest rating score” form, the “evaluation aspect” form, and the “evaluation instrument” form. The visualization from some adding of those features can be seen in Figures 6 to 8.

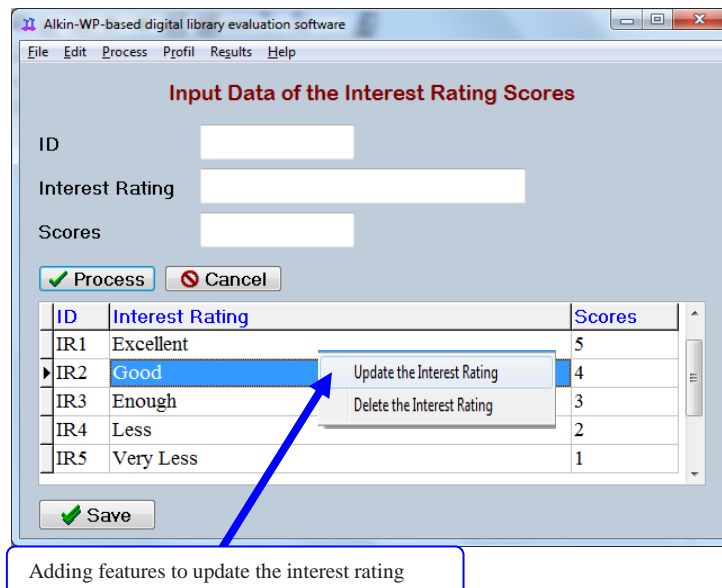


Figure 6. The display of adding of update features on the interest rating form.

The update feature shown in Figure 6 functions to revise the interest rating score. This feature can actively function if the user carries out right-clicks on the interest rating sections that want to be updated. The feature of ‘update the interest rating’ is found in the form of ‘input data of the interest rating scores’. The contents of each field on this form can be edited if opened through the ‘edit’ menu located on the main menu display of *Alkin-WP-based digital library evaluation software*. In the ‘edit’ menu is found a sub-menu for editing data of the interest rating scores.

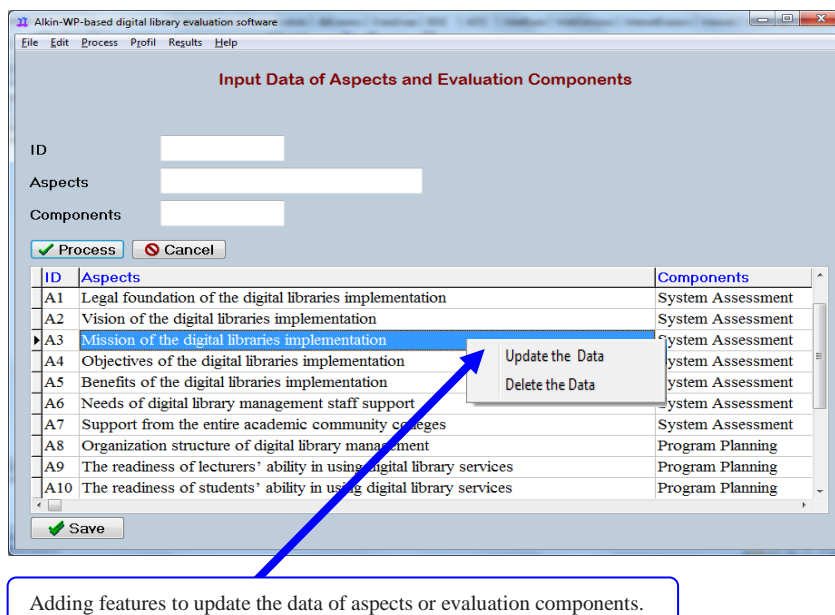
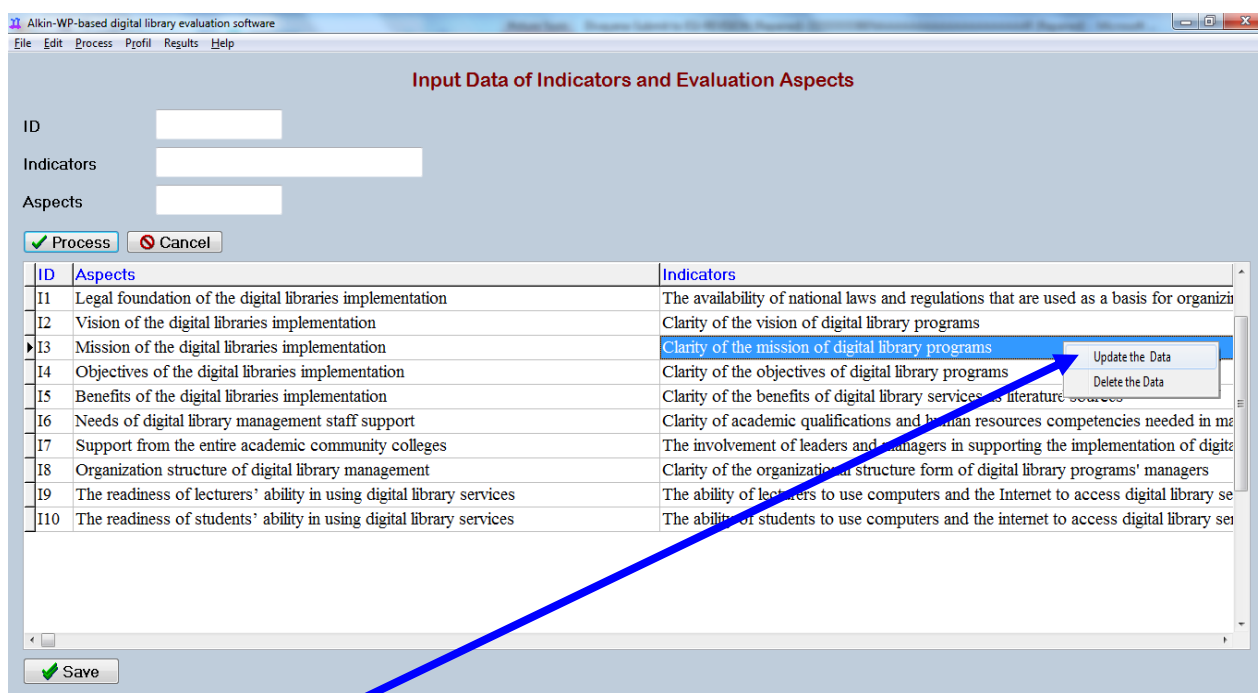


Figure 7. The display of adding of update features on the evaluation aspect form.

The aspect update feature shown in Figure 7 functions to make revisions to evaluation aspects. This feature can actively function if the user carries out right-clicks on the evaluation aspects that want to be updated. The feature of ‘update the data’ is found in the form of ‘input data of aspects and evaluation components’. The contents of each field on this form can be edited if opened through the ‘edit’ menu located on the main menu display of *Alkin-WP-based digital library evaluation software*. In the ‘edit’ menu is found a sub-menu for editing data of aspects and evaluation components.



Adding features to update the data of indicators and evaluation aspects.

Figure 8. The display of adding of update features on the evaluation instrument form.

The update feature shown in Figure 8 functions to revise the evaluation instrument items. This feature can actively function if the user carries out right-clicks on the instrument items that want to be updated. The feature of 'update the data' is found in the form of 'input data of indicators and evaluation aspects'. The contents of each field on this form can be edited if opened through the 'edit' menu located on the main menu display of *Alkin-WP*-based digital library evaluation software. In the 'edit' menu is found a sub-menu for editing data of indicators and evaluation aspects.

At the dissemination stage was carried out the socialization related to the introduction and procedures for using the *Alkin-WP*-based digital library evaluation software. The socialization was carried out through a workshop by inviting several prospective software users, included: six evaluators and nine users (three the head of the library and six librarians). The things which were discussed in the dissemination can be seen in Table 9.

Table 9. Material topics which were discussed when the dissemination.

No	Material Topics
1	Introduction to the purpose and benefits of evaluation software presence
2	The management procedure of user data
3	The management procedure of the interest rating data
4	The management procedure of the evaluation aspect
5	The management procedure of evaluation instrument data
6	The management procedure of preference weights
7	The procedure for the average determination of each aspect
8	The procedure for carrying out the normalization process and evaluation results
9	The determination procedure of the evaluation results
10	The determination procedures of recommendations

At the implementation stage was carried out the implementation of the evaluation software that involved several parties to conduct an assessment, included: two education experts, 15 evaluators, and 18 users (five head of library and 13 librarians). The instruments were used to assess the implementation process of evaluation software in the form of questionnaires consist of 15 question items. The assessment results toward the implementation process of *Alkin-WP*-based digital library evaluation software can be seen in Table 10.

Table 10. The assessment results toward the implementation process of *Alkin-WP*-based digital library evaluation software.

Respondents	Item-															Σ	Effectiveness Percentage (%)
	1	2	3	4	5	6	7	8	9	10	11	12	13	14	15		
Respondent-1	4	4	4	4	4	4	4	5	4	5	5	4	4	4	5	64	85.33
Respondent-2	4	5	4	5	4	5	5	5	5	4	4	4	5	5	4	68	90.67
Respondent-3	5	4	5	4	5	4	4	4	4	5	5	4	4	4	4	65	86.67
Respondent-4	4	5	4	5	4	4	4	5	5	4	4	4	5	4	5	66	88.00
Respondent-5	4	5	4	4	5	5	4	4	4	4	5	5	5	4	5	67	89.33
Respondent-6	4	4	4	5	5	5	4	5	4	5	4	5	4	5	4	67	89.33
Respondent-7	4	5	4	4	4	4	5	5	5	4	5	4	4	5	4	66	88.00
Respondent-8	5	5	5	4	5	4	4	4	4	5	4	4	4	4	4	65	86.67
Respondent-9	4	5	4	4	4	4	4	5	5	4	5	5	5	5	5	68	90.67
Respondent-10	5	4	4	4	5	5	5	4	4	4	4	5	4	5	4	66	88.00
Respondent-11	4	4	4	4	4	5	5	5	4	5	4	4	4	4	4	64	85.33
Respondent-12	5	4	4	4	4	4	4	5	4	5	4	5	4	4	5	65	86.67
Respondent-13	4	5	5	4	4	5	5	5	5	4	5	4	5	4	5	69	92.00
Respondent-14	5	4	5	4	5	4	4	4	4	5	5	4	4	5	4	66	88.00
Respondent-15	5	5	4	5	4	4	4	5	5	4	4	5	4	4	5	67	89.33
Respondent-16	5	5	4	4	5	5	5	4	5	4	5	4	4	4	4	67	89.33
Respondent-17	4	4	4	4	4	4	5	5	4	4	4	5	5	4	4	64	85.33
Respondent-18	4	4	4	4	4	4	4	5	4	5	4	4	4	5	4	63	84.00
Respondent-19	5	5	4	4	4	5	5	5	5	4	5	4	5	4	5	69	92.00
Respondent-20	5	4	5	4	5	4	4	4	4	5	4	4	4	5	5	66	88.00
Respondent-21	5	5	4	5	4	4	4	5	5	4	5	4	5	5	5	69	92.00
Respondent-22	5	4	4	4	5	5	5	4	4	4	4	5	4	5	4	66	88.00
Respondent-23	4	4	4	4	4	4	5	5	4	4	4	4	5	4	5	64	85.33
Respondent-24	4	4	4	4	4	4	4	5	4	5	5	4	5	4	5	65	86.67
Respondent-25	4	5	4	4	4	5	5	5	5	4	4	4	5	5	5	68	90.67
Respondent-26	5	4	5	4	5	4	4	4	5	5	4	4	4	4	4	65	86.67
Respondent-27	5	5	4	5	4	4	4	5	5	4	5	4	5	5	5	69	92.00
Respondent-28	5	5	4	4	5	5	5	4	4	4	4	4	4	5	4	66	88.00
Respondent-29	4	4	4	4	4	4	4	5	4	5	5	4	5	4	4	64	85.33
Respondent-30	4	5	4	4	4	5	5	5	5	4	5	5	5	4	5	69	92.00
Respondent-31	5	4	5	4	5	4	4	4	4	5	5	4	5	4	5	67	89.33
Respondent-32	5	5	4	5	4	4	4	5	5	4	5	4	5	4	5	68	90.67
Respondent-33	5	5	4	4	5	5	5	4	4	4	4	5	4	5	4	67	89.33
Respondent-34	4	4	4	4	4	4	5	5	4	4	5	4	4	5	5	65	86.67
Respondent-35	4	4	4	4	4	4	5	5	4	4	5	5	4	4	5	65	86.67
Average																	88.34

Fifteen items used in the assessment of the *Alkin-WP*-based digital library evaluation software implementation were obtained based on the results of the content validity of 18 question items. Those 18 question items included: item-1 (the software is easily installed), item-2 (software display is attractive), item-3 (the layout of each form is consistent), item-4 (there is a feature that makes it easy for users to make an assessment on the evaluation aspects of the *system assessment* component refers to the *Alkin* model), item-5 (there is a feature that makes it easy for users to make an assessment on the evaluation aspects of the *program planning* component refers to the *Alkin* model), item-6 (there is a feature that makes it easy for users to make an assessment on the evaluation aspects of the *program implementation* component refers to the *Alkin* model), item-7 (there is a feature that makes it easy for users to make an assessment on the evaluation aspects of the *program improvement* component refers to the *Alkin* model), item-8 (there is a feature that makes it easy for users to make an assessment on the evaluation aspects of the *program certification* component refers to the *Alkin* model), item-9 (ease of scores data input for each evaluation aspect), item-10 (accuracy of the determining results of the average score for each evaluation aspect), item-11 (ease of score data

input the weights of decision-makers), item-12 (accuracy of the weights revision results), item-13 (accuracy of the determining process of normalization results), item-14 (accuracy of the ranking process), item-15 (some features make it easy to save, edit, update and delete the data), item-16 (the software accurately carries out the evaluation process and shows appropriate recommendations), item-17 (the accuracy of the decision-making process), item-18 (accuracy in providing recommendations). The results of that questionnaire's content validity can be explained as follows.

Table 11. Compilation of judges test results toward the implementation assessment questionnaires of the *Alkin-WP*-based digital library evaluation software.

Expert-1		Expert-2	
Irrelevant (Score 1 - 2)	Very Relevant (Score 3 - 4)	Irrelevant (Score 1 - 2)	Very Relevant (Score 3 - 4)
9, 17, 18	1, 2, 3, 4, 5, 6, 7, 8, 10, 11, 12, 13, 14, 15, 16	9, 17, 18	1, 2, 3, 4, 5, 6, 7, 8, 10, 11, 12, 13, 14, 15, 16

Judges test results from two experts on the implementation assessment questionnaires of the *Alkin-WP*-based digital library evaluation software, then included in the cross-tabulation (2×2). Details of that cross-tabulation can be seen in Table 12.

Table 12. Cross-tabulation of judges test results from two experts toward the implementation assessment questionnaires of the *Alkin-WP*-based digital library evaluation software.

		Expert-1	
		Irrelevant (Score 1 - 2)	Very Relevant (Score 3 - 4)
Expert- 2	Irrelevant (Score 1 - 2)	A 9, 17, 18 (3)	B - (0)
	Very Relevant (Score 3 - 4)	C - (0)	D 1, 2, 3, 4, 5, 6, 7, 8, 10, 11, 12, 13, 14, 15, 16 (15)

Based on the results in Table 12, the next step was the calculation process of questionnaires' content validity. Content validity calculation of the implementation assessment questionnaires refers to Equation 1. The complete calculation can be explained as follows.

$$\text{Content Validity} = \frac{15}{3 + 0 + 0 + 15} = \frac{15}{18} = 0.833$$

If the results of the content validity above were matched with the instruments validity categorization that refers to *Guilford's* classification of validity, then the content validity result ($r_{xy} = 0.833$) was included in the excellent category of validity. If viewed from the result of content validity that had shown in Table 12, there were 15 items used in the implementation assessment of the evaluation software, included: item-1, item-2, item-3, item-4, item-5, item-6, item-7, item-8, item-10, item-11, item-12, item-13, item-14, item-15, and items-16.

Based on the software usage trial results had shown in Table 3 previously, it appears that average the effectiveness level in the evaluation software was 88.67%. It indicates that the *Alkin-WP*-based digital library evaluation software was classified as a good category if seen from the scores' range of 80% to 89% showed in Table 2. Therefore there was no need to conduct the major revisions toward that the evaluation software. If viewed from the results shown in Figures 6 to 8, it can be seen that facilities for conducting updates toward interest rating scores, evaluation aspects data, and evaluation instrument items were made using the pop-up menu. Therefore it is easier to conduct updating data by right-clicking on the sections that will be updated. Based on the topics of the material presented in the dissemination stage that had shown in Table 9, it explains that the operating stages of the *Alkin-WP*-based digital library evaluation software had been socialized fully.

Based on the assessment results toward the evaluation software implementation had shown in Table 10, it appears that the effectiveness level of evaluation software was 88.34% so that it was also classified as a good category. Therefore there was no need to carry out the major revisions toward the *Alkin-WP*-based digital library evaluation software. If viewed from the average level of software effectiveness results had shown in Tables 3 and 10, it appears that the effectiveness level of software was classified as a good category. Therefore, the software has ready to be used on a wider scale.

Some of the key parameters needed to run this evaluation software are the *Alkin* evaluation component and the *WP* method. The evaluation components of the *Alkin* model consist of: *system assessment*, *program planning*, *program implementation*, *program improvement*, and *program certification*. The *Alkin* evaluation components are important in

determining the digital library effectiveness because are used as standards for determining the success of digital library implementation. In addition, the *Alkin* evaluation components are also used as criteria that provide initial data in the normalization process for the *WP* method. The formulas in the *WP* method are used in the calculation process for determining the right recommendations in making decisions.

The sensitivity of *Alkin* evaluation components in supporting the accuracy of this software to provide evaluation results is very high. This is because all evaluation components of the *Alkin* model can measure the effectiveness of digital libraries completely and thoroughly in five domains. Those domains, included: 1) the domain of measuring legal regulations that foundation the existence of digital library, 2) the domain of measuring the readiness of resources that support the digital library implementation, 3) the domain of measuring the socialization form of the existence of digital library, 4) the domain of measuring how to operate the digital library, 5) domain of measuring satisfaction level of digital library services.

There are several previous research results that strengthen the position of this research and show the sensitivity of this research in contributing to the evaluation of educational services. Research conducted by Alokluk and Al-Amri [40] showed the use of a formative-summative evaluation model in evaluating digital library services. The limitation of Alokluk and Al-Amri's research was it had not shown an evaluation component that was able to evaluate the socialization procedure of digital libraries. Rahimi et al.'s research [41] showed the use of the *DigiQUAL* model in evaluating the quality of digital library services. The limitation of Rahimi et al.'s research was it had not shown an evaluation component that was able to measure the socialization form of the existence of a digital library. Praseptiawan et al.'s research [42] showed evaluation activities to improve digital literacy. The limitation of Praseptiawan et al.'s research was it had not shown an evaluation component for measuring the socialization form of the existence of a digital library. Okeji and Mayowa-Adebara's research [43] showed the evaluation of digital library services. The limitation of Okeji and Mayowa-Adebara's research was it had not shown an evaluation related to the socialization of the digital library implementation, but tends to evaluate the readiness of human resources and supporting infrastructure for the digital library formation. Based on the limitations of those previous studies, it clearly shows the position and contribution of this research as a solution. This research had been able to present an evaluation component that can measure the socialization form of the existence of a digital library.

The limitations of some of those previous studies can also affect the results of evaluating the digital library effectiveness because the evaluation components used in previous studies were incomplete. There is one component that is not owned and not raised in the evaluation process, namely a component that measures the socialization form of the existence of a digital library. However, all evaluation components in this research had been used so that the evaluation results become more accurate. The novelty of this research is the discovery and implementation of software innovation that utilizing the combination of the *WP* method and *Alkin* evaluation model to be used as an evaluation tool of digital library effectiveness. This evaluation software can provide appropriate decisions and recommendations based on the effectiveness level of each evaluation component starting from the highest score to the lowest score.

The novelty from this research had become a solution for the constraint of Niqresh's research [9] by showing the components and aspects based on the *Alkin* evaluation model that can be used in evaluating digital library effectiveness. The research obstacles of Xie et al. in 2021 and Asemi et al. in 2021 [10, 11] had been answered through this research by utilization of the *WP* method. *WP* calculation is used to determine the effectiveness level from each evaluation component starting from the highest to the lowest in effectiveness level. The constraint of Stiller and Petras study [12] had been answered through this research by showing calculation process quantitatively used the *WP* method to determine digital library effectiveness. The constraint of Muglia et al.'s research [13] had also been answered by showing the evaluation indicators of the *Alkin* model as a measuring tool for the effectiveness of digital library services at computer colleges in Bali. Besides, it has novelty and excellence, this research also still has an obstacle. Its display is still based on desktop, so it is difficult to access online by decision-makers or evaluators in conducting the evaluation. The evaluators or decision-makers must prepare the right time and space to conduct the digital library services evaluation process using a stand-alone computer and has completed by evaluation software installed.

4- Conclusion

Generally, this research had been able to show the effectiveness level of implementation/utilization of the *Alkin-WP*-based digital library evaluation software. It is evidenced by the implementation of evaluation software to several computer colleges in Bali Province that had been able to run well. This is reinforced by the result of effectiveness percentage for the software usage trial was 88.67% which included the good category. Besides, the result of percentage effectiveness for assessment toward the evaluation software implementation was 88.34% which included in the good category. Therefore, this evaluation software can be used effectively as a tool for evaluating the digital library effectiveness. The evaluation results from the software produce accurate decisions and recommendations. The accuracy is viewed from the lowest to highest effectiveness level that is obtained from the combination of the *WP*

method calculation and the *Alkin* evaluation model. This evaluation software is not limited to evaluating the digital library effectiveness but can also be used to evaluate the quality of conventional library services. This evaluation software has evaluation components that are suitable for evaluating educational service programs (example: digital library). Those components including *system assessment*, *program planning*, *program implementation*, *program improvement*, and *program certification*. *System assessment* is used to evaluate the rules that foundation of a digital library formation. *Program planning* is used to evaluate the readiness of human resources and equipment resources that support the digital library implementation. *Program implementation* is used to evaluate procedures for socializing the existence of a digital library. *Program improvement* is used to evaluate the digital library performance procedures. *Program certification* is used to evaluate the satisfaction level of digital library users. Future work that can be done to solve the constraints of this research is developing this evaluation software in the form of web or mobile technology so that it is more easily accessible by evaluators and stakeholders.

5- Declarations

5-1-Author Contributions

Conceptualization, methodology, data curation, formal analysis, investigation, writing-original draft, writing-reviewing and editing, D.G.H.D.; Data curation and formal analysis, I.P.W.A.; Data curation and formal analysis, I.M.A.; Data curation and formal analysis; P.W.A.S. All authors have read and agreed to the published version of the manuscript.

5-2-Data Availability Statement

The data presented in this study are available in article.

5-3-Funding

The authors received financial support from the Directorate General of Strengthening Research and Development of the Ministry of Research, Technology and Higher Education of the Republic of Indonesia for the research, authorship, and/or publication of this article.

5-4-Acknowledgements

The authors also express their gratitude to the Rector and Chair of the Research and Community Service Institute, *Universitas Pendidikan Ganesha*, who give the opportunity and permission to the authors for carrying out this research.

5-5-Conflicts of Interest

The authors declare that there is no conflict of interests regarding the publication of this manuscript. In addition, the ethical issues, including plagiarism, informed consent, misconduct, data fabrication and/or falsification, double publication and/or submission, and redundancies have been completely observed by the authors.

6- References

- [1] Muktiarni, M., I Widiaty, A G Abdullah, A Ana, and C Yulia. "Digitalisation Trend in Education during Industry 4.0." *Journal of Physics: Conference Series* 1402, no. 7, (December 16, 2019): 1–6. doi:10.1088/1742-6596/1402/7/077070.
- [2] Johnston, Nicole. "The Shift towards Digital Literacy in Australian University Libraries: Developing a Digital Literacy Framework." *Journal of the Australian Library and Information Association* 69, no. 1, (March 1, 2020): 93–101. doi:10.1080/24750158.2020.1712638.
- [3] Deja, Marek, Dorota Rak, and Brigitte Bell. "Digital Transformation Readiness: Perspectives on Academia and Library Outcomes in Information Literacy." *The Journal of Academic Librarianship* 47, no. 5, (September 2021): 1–15. doi:10.1016/j.acalib.2021.102403.
- [4] Muthanna, Abdulghani, and Guoyuan Sang. "State of University Library: Challenges and Solutions for Yemen." *The Journal of Academic Librarianship* 45, no. 2, (March 2019): 119–125. doi:10.1016/j.acalib.2019.01.010.
- [5] Sherriff, Graham, Daisy Benson, and Gary S. Atwood. "Practices, Policies, and Problems in the Management of Learning Data: A Survey of Libraries' Use of Digital Learning Objects and the Data They Create." *The Journal of Academic Librarianship* 45, no. 2, (March 2019): 102–109. doi:10.1016/j.acalib.2018.12.005.
- [6] Xiao, Junhong. "Digital Transformation in Higher Education: Critiquing the Five-Year Development Plans (2016-2020) of 75 Chinese Universities." *Distance Education* 40, no. 4, (November 17, 2019): 515–533. doi:10.1080/01587919.2019.1680272
- [7] Rosa, Igor. "Digital Library Polona: Digitization, Technology, Cooperation." *Slavic & East European Information Resources* 20, No.1-2, (June 19, 2019): 23–30. doi:10.1080/15228886.2019.1628495.

- [8] Divayana, Dewa Gede Hendra, P. Wayan Arta Suyasa, and Ida Bagus Gede Surya Abadi. "Digital Library Evaluation Application Based on Combination of CSE-UCLA with Weighted Product." *Journal of Engineering and Applied Sciences* 14, no. 4, (February 28, 2019): 1318–1330. doi:10.36478/jeasci.2019.1318.1330.
- [9] Niqresh, Mohammad. "Digital Library and Intellectual Issues—Issues in Copyright and Intellectual Property." *International Education Studies* 12, no. 1, (December 28, 2019): 114–127. doi:10.5539/ies.v12n1p114.
- [10] Xie, Iris, Soohyung Joo, and Krystyna K. Matusiak. "Digital Library Evaluation Measures in Academic Settings: Perspectives from Scholars and Practitioners." *Journal of Librarianship and Information Science* 53, no. 1, (March 1, 2021): 130–152. doi:10.1177/0961000620935505.
- [11] Asemi, Asefeh, Andrea Ko, and Mohsen Nowkarizi. "Intelligent Libraries: A Review on Expert Systems, Artificial Intelligence, and Robot." *Library Hi Tech* 39, no. 2, (June 21, 2021): 412–434. doi:10.1108/LHT-02-2020-0038.
- [12] Stiller, Juliane, and Vivien Petras. "Learning from Digital Library Evaluations: The Europeana Case." *ABI Technik* 38, no. 1, (April 4, 2018): 37–45. doi:10.1515/abitech-2018-0006.
- [13] Muglia, Caroline, Elizabeth J. Kelly, Genya O’Gara, Ayla Stein, Santi Thompson, and Liz Wolcott. "How We Talk about Assessment: A New Framework for Digital Libraries." *The Serials Librarian* 76, no. 1-4, (May 9, 2019): 208–212. doi:10.1080/0361526X.2019.1586050.
- [14] Barifah, Maram, Monica Landoni, and Ayman Eddakrouri. "Evaluating the User Experience in a Digital Library." *Proceedings of the Association for Information Science and Technology* 57, no. 1, (October 22, 2020): e280. doi:10.1002/pra2.280.
- [15] Yu, Kaijun, Ruiyi Gong, Longjie Sun, and Chunguo Jiang. "The Application of Artificial Intelligence in Smart Library." *Advances in Economics, Business and Management Research* 100, (October 2019): 708–713. doi:10.2991/icoi-19.2019.124.
- [16] Mulyani, Endang, Anik Widiastuti, and Supriyanto. "Developing a Model for Evaluating Learning Outcomes of an Entrepreneurship Course." *International Journal of Learning, Teaching and Educational Research* 18, no. 11, (November 2019): 53–69. doi:10.26803/ijlter.18.11.4.
- [17] Angelina, Patricia. "Developing Task-Based Learning Model for Language Teaching Media Course in English Language Education Study Program." *LLT Journal: A Journal on Language and Language Teaching* 21, no. 1, (April 2018): 36–45. doi:10.24071/llt.2018.210104.
- [18] Andrian, Dedek. "Developing an Instrument to Evaluate the Influential Factors of the Success of Local Curriculum." *Research and Evaluation in Education* 5, no. 1, (June 2019): 75–84. doi:10.21831/reid.v5i1.23980.
- [19] Desstyia, Anatri, Zuhdan Kun Prasetyo, Suyanta, Ihwan Susila, and Irwanto. "Developing an Instrument to Detect Science Misconception of an Elementary School Teacher." *International Journal of Instruction* 12, no. 3, (July 2019): 201–218. doi:10.29333/iji.2019.12313a.
- [20] Sunarsih, Farida Harahap, Habibullah, and Muslim Afandi. "The Validity and Reliability of Subjective Well-Being Instruments in Early Adolescents." *Humaniora* 11, no. 2, (July 2020): 113–122. doi:10.21512/humaniora.v11i2.6461.
- [21] Sugihartini, Nyoman, Gede Partha Sindu, Kadek Sintya Dewi, Masduki Zakariah, and Putu Sudira. "Improving Teaching Ability with Eight Teaching Skills." *Advances in Social Science, Education and Humanities Research* 394, (January 20, 2019): 306–310. doi:10.2991/assehr.k.200115.050.
- [22] Divayana, Dewa Gede Hendra, P. Wayan Arta Suyasa, and Ni Ketut Widiartini. "An Innovative Model as Evaluation Model for Information Technology-Based Learning at ICT Vocational Schools." *Heliyon* 7, no.2, (February 2021):1–13. doi:10.1016/j.heliyon.2021.e06347.
- [23] Katemba, Caroline V., and Samuel. "Improving Student’s Reading Comprehension Ability Using Jigsaw 1 Technique." *Journal of English Language Pedagogy, Literature and Culture* 2, no. 2, (August 1, 2017): 82–102. doi:10.35974/acuity.v2i2.613.
- [24] Canivez, Gary L., Marley W. Watkins, Rebecca Good, Kate James, and Trevor James. "Construct Validity of the Wechsler Intelligence Scale for Children – Fourth UK Edition with a Referred Irish Sample: Wechsler and Cattell–Horn–Carroll Model Comparisons with 15 Subtests." *British Journal of Educational Psychology* 87, no. 3, (September 2017): 383–407. doi:10.1111/bjep.12155.
- [25] Dalimunte, Muhammad, and Maryati Salmiah. "Students’ Ability at Changing Direct into Indirect Speech and Indirect into Direct Speech." *Budapest International Research and Critics Institute (BIRCI-Journal): Humanities and Social Sciences* 2, no. 2, (May 2019):178–185. doi:10.33258/birci.v2i2.249.
- [26] Sari, Sri Adelia, and Yuni Sri Rezeki. "The Development of an Ingenious Circuit Based on Chemo-Edutainment Learning." *International Journal of Educational Research Review* 4, no. 1, (January 2019): 15–25. doi:10.24331/ijere.467078.
- [27] Sutirna. "Subject Teachers’ Perceptions of Academic Mentoring and Counseling Services." *COUNS-EDU: The International Journal of Counseling and Education* 4, no. 4, (December 21, 2019): 129–133. doi:10.23916/0020190423040.

- [28] Sari, Liza Yulia, Diana Susanti, Vivi Fitriani, Bambang Supriatno, and Riandi. "How to Validity Handbook in Introduction and Laboratory Techniques Oriented PBL." *International Journal of Progressive Sciences and Technologies (IJPSAT)* 19, no. 1, (February 2020): 250–254. doi:10.52155/ijpsat.v19.1.1625.
- [29] Nawawi, Sulton, Nizkon, and Ahmad Trian Azhari. "Analysis of the Level of Critical Thinking Skills of Students in Biological Materials at Muhammadiyah High School in Palembang City." *Universal Journal of Educational Research* 8, no. 3D, (April 2020): 47–53. doi:10.13189/ujer.2020.081707.
- [30] Mantasiah, R., Yusri, & Jufri. "Semantic Feature Analysis Model: Linguistics Approach in Foreign Language Learning Material Development." *International Journal of Instruction* 13, no. 1, (January 2020): 185–196. doi:10.29333/iji.2020.13112a.
- [31] Naibaho, Lamhot. "Online Learning Evaluation during Covid-19 using CSE-UCLA Evaluation Model at English Education Department Universitas Kristen Indonesia." *Budapest International Research and Critics Institute (BIRCI-Journal): Humanities and Social Sciences* 4, no. 2, (May 2021): 1987–1997. doi:10.33258/birci.v4i2.1887.
- [32] Sudirtha, I Gede, Ketut Widiartini, and Made Suriani. "Program Evaluation: Implementation of Tourism Village Development." *International Journal of Social Sciences and Humanities* 3, no. 3, (December 2019): 99–108. doi:10.29332/ijssh.v3n3.356.
- [33] King, Jean A., and Marvin C. Alkin. "The Centrality of Use: Theories of Evaluation Use and Influence and Thoughts on the First 50 Years of Use Research." *American Journal of Evaluation* 40, no. 3, (December 12, 2018): 431–458. doi:10.1177/1098214018796328.
- [34] Aminudin, Nur, Eni Sundari, Shankar K, P Deepalakshmi, Fauzi, Rita Irviani, and Andino Maseleno. "Weighted Product and Its Application to Measure Employee Performance." *International Journal of Engineering & Technology* 7, no. 2.26, (March 2018): 102–108. doi:10.14419/ijet.v7i2.26.14362.
- [35] Sisodia, Gaurisha, Kapil Sharma, and Shashikant Gupta. "Intuitionistic Fuzzy Weighted Sum and Product Method for Electronic Service Quality Selection Problem." *International Journal of Modern Education and Computer Science (IJMECS)* 10, no. 9, (September 2018): 33–43. doi:10.5815/ijmecs.2018.09.05.
- [36] Fauzi, Rita Irviani, Muhammad Muslihudin, Fiqih Satria, Miftachul Huda, Natalia V. Kamenez, and Andino Maseleno. "Revolutionizing Education through Artificial Intelligence: Fuzzy Multiple Attribute Decision Making Approach for Determining the Best Vocational High School." *Applied Mechanics and Materials* 892, (June 10, 2019): 234–239. doi:10.4028/www.scientific.net/AMM.892.234.
- [37] Sembiring, Ajulio Padly, Tulus, Rahmat W Sembiring, Halim Maulana. "Rule Model with Fuzzy Simple Additive Weighting Approach and Weighted Product on Determination of Position in High Education Institution." *International Journal of Latest Trends in Engineering and Technology* 10, no. 1, (March 2018): 54–62. doi:10.21172/1.101.10.
- [38] Murdani, Fricles Ariwisanto Sianturi, Harvei Desmon Hutahaean, Sony Bahagia Sinaga, and Denni M. Rajagukguk. "Implementation of the Weighted Product Method in the Best Student Selection Decision Making System Application." *1st Unimed International Conference on Economics Education and Social Science (UNICEES)*, Medan, Indonesia, (October 31, 2018): 99–104. doi:10.5220/0009495900990104.
- [39] Ahsan, M., and N Indawati. "Implementation Weighted Product Method to Determine Multiple Intelligence Child." *Journal of Physics: Conference Series* 1375, (November 25, 2019): 1–7. doi:10.1088/1742-6596/1375/1/012038.
- [40] Aloklu, Jamilah A., and Aisha Al-Amri. "Evaluation of a Digital Library: An Experimental Study." *Journal of Service Science and Management*, 14, No. 1, (February 2021): 96–114. doi:10.4236/jssm.2021.141007.
- [41] Rahimi, Alireza, Mohammad R. Soleymani, Alireza Hashemian, Mohammad R. Hashemian, and Azra Daei. "Evaluating Digital Libraries: A Systematised Review." *Health Information and Libraries Journal* 35, no. 3, (August 30, 2018): 180–191. doi:10.1111/hir.12231.
- [42] Praseptiawan, Mugi, Puji Siswanto and Tjut Afrida. "Digital Library Development and Evaluation to Improve Students' Digital Literacy." *Journal of Physics: Conference Series* 1179, (August 30, 2019): 1–6. doi:10.1088/1742-6596/1179/1/012042.
- [43] Okeji, Chukwuma Clement, and Okeoghene Mayowa-Adebara. "An Evaluation of Digital Library Education in Library and Information Science Curriculum in Nigerian Universities." *Digital Library Perspectives* 37, no. 2, (May 21, 2021): 102–118. doi:10.1108/DLP-04-2020-0017.